Drum Scrubber (DS)

Economical, Durable Deep Bed Design

SPECIFICATIONS:

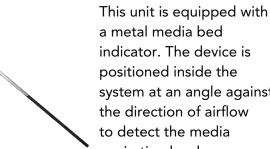
Applications	Wastewater odor removal			
Airflow Range	0 CMH (0 CFM) – 2,123.7 CMH (1,250 CFM) *Please review the model selection table for more information			
Configuration	Vertical airflow			
Construction Material	Standard: High-density polyethylene (HDPE) Other options: Stainless Steel, Fiberglass reinforced plastic			
Particulate Filtration	Odor Control Applications: Mist and Grease Filter Other Applications: 5 cm (2 in), 30% MERV 8 Prefilter, 15 cm (6 in), 95% MERV 13 Final Filter *Other filter sizes/options available upon request.			
Blower Configuration	DRAWTHRU: Standard and allows the blower to work in clean air, thus making it last longer and require less maintenance *Redundant blowers and other special options available			
Customizable	Multiple sizes and configurations available, reference model selection table for details. Add-on accessories like sound enclosures are available. Contact factory for more information. <i>PureAir specializes in customization</i> .			



BENEFITS:

- Low maintenance: Ease of replacing and disposing of spent media
- Multiple beds available for adsorbent media. For more information on the adsorbent media, please see the media brochure

MEDIA BED INDICATOR:



a metal media bed indicator. The device is positioned inside the system at an angle against the direction of airflow to detect the media expiration level.

PureAIR

FILTRATION

- Dark, corroded coloration on indicator shows where media has expired. Once half the device has been corroded, contact the factory to replace the media and ensure the continued proper functioning of the system.
- Interested in instant notification of media life? Ask about the electronic media bed monitor (EBMv2) that can be added as a system upgrade.



MODEL SELECTION TABLE

DS MODEL #	AIR FLOW RANGE CMH (CFM)	MOTOR RANGE kW (HP)	MEDIA VOLUME M ³ (FT ³)*	Shipping Weight KG (LBS)	Operating Weight KG (LBS)
100	85 - 170 (50 - 100)	.37 (.5)	.14 (5)	79 (175)	156 (345)
300	170 - 510 (100 - 300)	.56 (.75)	.25 (10)	120 (270)	350 (770)
500	510 - 850 (300 - 500)	1.1 (1.5)	.42 (17)	200 (440)	485 (1070)
1000	850 - 1700 (500 - 1000)	2.2 (3)	1.1 (39)	272 (600)	921 (2030)

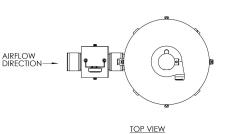
* Special Airflows are Available

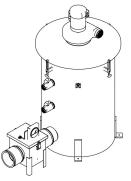
Notable Customers:

- Belmont County Fairgrounds
- Byrne Hollow Farms
- Coney Island WWTP
- CTI Beanmaker
- Dean Foods
- Imperial Landfill
- LOVECO
- Town of Strasburg

+1678.935.1431

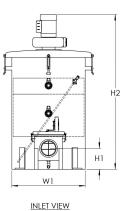
• Wahoo Creek Influent PS





BLOWER-MOTOR ASSEMBLY MEDIA BED MONITORING ROD SAMPLE PORTS MEDIA BED #2 DIFFERENTIAL PRESSURE GAUGE MEDIA BED #1 MIST & GREASE -media bed Support platform DRAIN L1 ELEVATION VIEW

ISOMETRIC VIEW



Toll Free: 866.543.7479 www.PureAirFiltration.com

6050 Peachtree Pkwy, Suite 240-187, Atlanta, GA, 30092 USA